

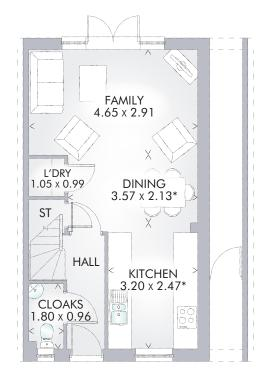
## PORTMANGRAND

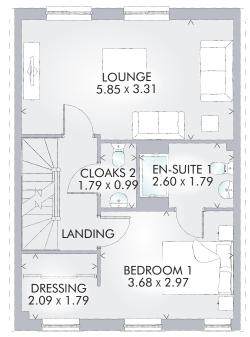
FOUR BEDROOM HOME

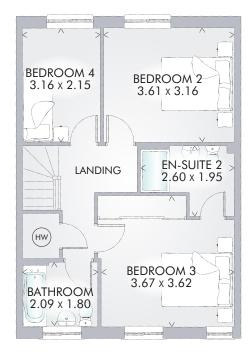


## PORTMANGRAND









The layout of the Portman epitomises the modern townhouse lifestyle. An open plan ground floor is ideal for entertaining, whilst a separate lounge on the first floor is perfect for relaxing. An en-suite to two of the four spacious bedrooms creates a space for everyone to call their own.

FOUR BEDROOM HOME

	Г
GROUND	HIOOD
OKOUND	LUUK

Family	15′3″ x 9′7″	4.65 x 2.91 m
Dining	11′9″ x 7′0″	3.57 x 2.13 m*
Kitchen	10'6" x 8'1"	3.20 x 2.47 m*
Laundry	3′5″ x 3′3′	1.05 x 0.99 m
Cloaks	5′11″ x 3′2″	1.80 x 0.96 m

## FIRST FLOOR

	Lounge	19′2″ x 10′10″	5.85 x 3.31 m
	Bedroom 1	12′1″ x 9′9″	3.68 x 2.97 m
	En-suite 1	8′6″ x 5′10″	2.60 x 1.79 m
	Dressing	6′10″ x 5′10″	2.09 x 1.79 m
	Cloaks 2	5′10″ x 3′3″	1.79 x 0.99 m

## SECOND FLOOR

Bedroom 2	11′10″ x 10′4″	3.61 x 3.16 m
En-suite 2	8′6″ x 6′5″	2.60 x 1.95 m
Bedroom 3	12′0″ x 11′11″	3.67 x 3.62 m
Bedroom 4	10′4″ × 7′1″	3.16 x 2.15 m
Bathroom	6′10″ x 5′11″	2.09 x 1.80 m



Customers should note this illustration is an example of the Portman Grand house type. All dimensions indicated are approximate and the furniture layout is for illustrative purposes only. Homes may be 'handed' (mirror image) versions of the illustrations, and may be detached, semi-detached or terraced. Materials used may differ from plot to plot including render and roof tile colours. Detailed plans and specifications are available for inspection for each plot at our Sales Centre during working hours and customers must check their individual specifications prior to making a reservation.

KEY BHO ST Storage WHO twater cylinder Loft hatch Concerns where dimensions are taken from. All wardrobes are subject to site specification. Please see Sales Consultant for further details.

Traditional homes, built the way you remember

