

Better. All Round.

BYRE 3M 4 BEDROOM HOME





# GROUND FLOOR

OPTIONS

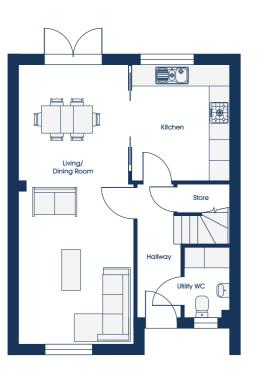




 Kitchen/Dining
 6.19m x 3.39m
 20'3" x 11'1"

 Living Room
 3.38m x 4.71m
 11'1" x 15'5"

 Utility/WC
 1.33m x 2.09m
 4'4" x 6'10"

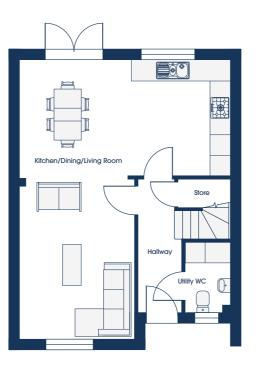


## 2 FAMILY

Dining/Living Room 3.38m x 8.22m 11'1" x 26'11"

Kitchen 2.90m x 3.40m 9'6" x 11'1"

Utility/WC 1.33m x 2.09m 4'4" x 6'10"



### 1 ENTERTAIN

 Kitchen/Dining/Living
 6.19m x 3.39m
 20'3" x 11'1"

 Living Room
 3.38m x 4.71m
 11'1" x 15'5"

 Utility/WC
 1.33m x 2.09m
 4'4" x 6'10"

# FIRST FLOOR

OPTIONS

### STANDARD FLOORPLAN



SLEEP LUX		4
Master Bedroom 1	3.47m x 3.41m	11'4" x 11'2
En Suite	2.31m x 1.73m	7'6" x 5'8"
Bedroom 2	3.38m x 2.89m	11'1" x 9'5"
Bedroom 3	3.47m x 2.63m	3'47" x 8'7"
Bathroom	2.75m x 2.10m	9'0" x 6'10

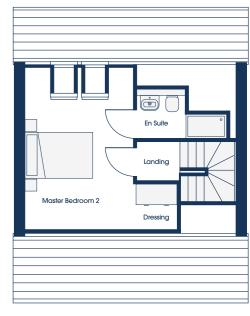
# Bedroom 2 Bedroom 4 Bedroom 4

1 SLEEP		<b>5 1</b> 2
Master Bedroom 1	3.47m x 3.41m	11'4" x 11'2"
Bedroom 2	3.38m x 2.89m	11'1" x 9'5"
Bedroom 3	3.47m x 2.63m	3'47" x 8'7"
Bedroom 4	2.75m x 2.10m	9'0" x 6'10"
Bathroom	2.31m x 1.73m	7'6" x 5'8"

# SECOND FLOOR

# OPTION

### STANDARD FLOORPLAN





 Master Bedroom 2
 3.19m x 4.76m
 10'5" x 15'7"

 En Suite
 1.64m x 1.49m
 5'4" x 4'10"

 Dressing
 1.28m x 1.36m
 4'2" x 4'5"



They say you can't put a round peg in a square hole. We get that.

Which is why we give every Kingswood Home buyer a unique opportunity to shape their home from the very start.

You'll see a key of shapes on every floorplan in our Farmstead flex collection. These show you just how flexible the floorspace is.

Whether you need office space, more room for the kids to play, space to entertain or that extra bathroom to avoid the morning rush, with Kingswood the possibilities are almost endless.

It's simple really.

01254 202830 • kingswoodhomes.uk.com